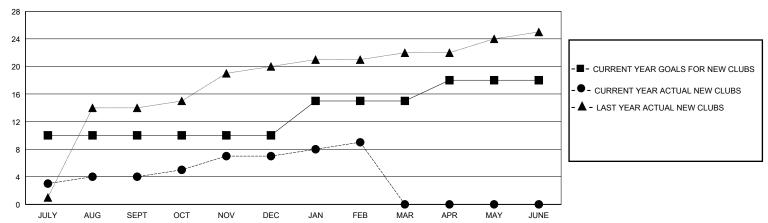
MONTHLY MEMBERSHIP PROGRESS REPORT

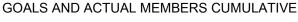
District 325 M

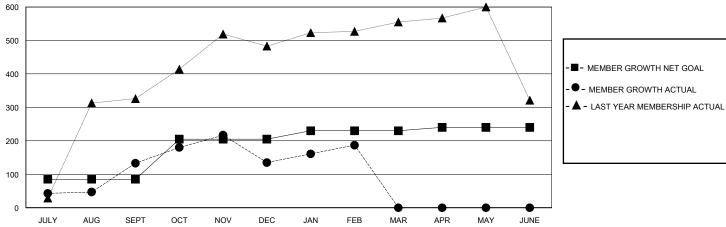
Results as of: 2/29/2024

GMT:		GMT CA						
	Club	s		Members				
RESULTS FOR 2023-2024				RESULTS FOR 2023-2024				
QUARTER	NEW CLUB GOAL	NEW CLUBS	DROPPED CLUBS	QUARTER MEMB	ER GROWTH NET GOAL	MEMBER GROWTH ACTUAL	DROPPED MEMBERS ACTUAL (including transfers)	
JULY/AUG/SEPT	10	4	3	JULY/AUG/SEPT	85	266	117	
OCT/NOV/DEC	0	3	8	OCT/NOV/DEC	120	167	153	
JAN/FEB/MAR	5	2	0	JAN/FEB/MAR	25	106	50	
APR/MAY/JUNE	3	0	0	APR/MAY/JUNE	10	0	0	

GOALS AND ACTUAL NEW CLUBS CUMULATIVE







DROPPED CLUBS: 11		83 CLUBS OF 144 ADDED 1 OR MORE NEW MEMBERS	GENDER DISTRIBUTION MALE 2,183 (68.80%) FEMALE 989 (31.17%)		
DROPPED MEMBERS				,	
DECEASED	0	CLICK HERE FOR CUMULATIVE	TOTAL FAMILY UNIT MEMBERS 3		3,069
CLUB CANCELLED 95		MEMBERSHIP DATA			0.252
OTHER	225		FAMILY MEMBERS PAYING HALF DUES		2,353
TOTAL	320		0020		